

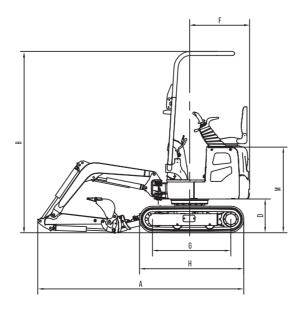
MINI EXCAVATOR SWE 08B

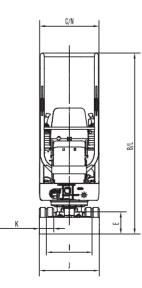


TECHNICAL PARAMETERS

TYPE OF CAB			Canopy
BUCKET CAPACITY			0.022 m ³
BUCKET WIDTH, STD.			320 mm
MACHINE WEIGHT			1010 kg
		Overall dimension (L × W × H)	2 640 × 750 × 2 250 mm
	Α	Total length	3 640 mm
	В	Total height	2 250 mm
	C	Total with	750 mm
	D	Ground clearance of counter weight	418.5 mm
	Е	Minimum ground clearance	131 mm
	F	Tail swing radius	750 mm
	G	Track length on the ground	975 mm
DIMENSIONS	Н	Track length	1299 mm
	T	Track gauge	570/820 mm
	J	Undercarriage width	750/1000 mm
	K	Track shoe width	180 mm
	L	Cab height	2 250 mm
	M	Height of engine hood	1085 mm
	N	Width of turntable	740 mm
		Boom length	1350 mm
		Arm length	700 mm
		Brand	YANMAR
		Model	2TNV70-PSU
		Туре	Inline, 2 cylinders, water cooled, mechanical pump
ENGINE		Emission rating	EU Stage V
		Displacement	0.57 L
		Output	7.2/2 400 kW/rpm
		Max torque	67.4/1 600 N*m/rpm
TRACK		Туре	Rubber track
		Rubber shoe width	180 mm
		Track length	1299 mm
UNDERCARRIAGE		Traveling speed (High/Low)	2.9/1.5 km/h
		Gradeability	30 deg
SWING SPEED			8.2 rpm
GROUND PRESSURE			24.5 kpa
		Hydraulic pump type	2 gear pump
		Max displacement of hydraulic pump	2*9.6 L/min
HYDRAULIC PUMPS		Hydraulic pressure of hydraulic pump	2*160 bar
		Pilot pump	Gear pump
		Max displacement of pilot pump	9.6 L/min
		Hydraulic pressure of pilot pump	160 bar
SWING MOTOR			Plunger motor
TRAVEL MOTOR			2-speed plunger motor
FUEL TANK CAPACITY			10 L
HYDRAULIC OIL TANK CAPACITY			9.5 L

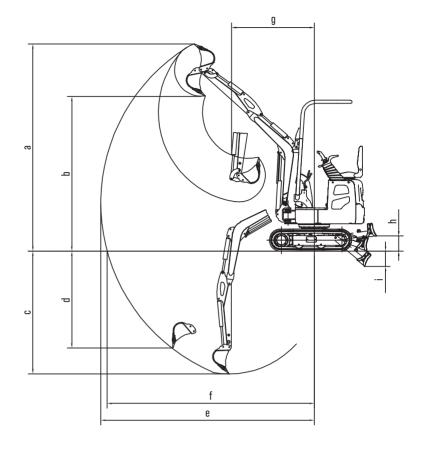
DIMENSIONS





WORKING RANGE

	а	Max. cutting height	3 085 mm
	b	Max. loading height	2 305 mm
	С	Max. digging depth	1825 mm
	d	Max. vertical digging depth	1440 mm
	е	Max. digging reach	3 180 mm
WORKING RANGE	f	Max. reach on ground	3 086 mm
& BREAKOUT FORCE	g	Min. front swing radius	1221 mm
	h	Max dozer lifting height	225 mm
	i	Max dozer cutting depth	225 mm
		Max digging force (Bucket)	9.4 kN
		Max digging force (Arm)	5.8 kN
		Boom swing angle (Left/Right)	73/53°



LIFTING CAPACITY

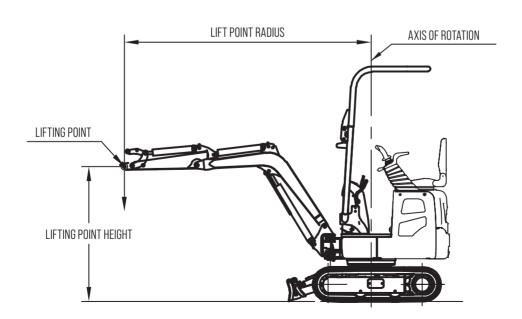
Lift Point Height (m)	Lift Point Radius (MAX)		Lift Point Radius (2.0 m)		Lift Point Radius (1.0 m)	
	Over-front (kg)	Over-side (kg)	Over-front (kg)	Over-side (kg)	Over-front (kg)	Over-side (kg)
2.0	119.60*	86.6	129.20*	107.30	/	/
1.0	157.90*	61.9	135.50	94.90	416.40*	264.00
0.0	196.20*	70.1	224.90*	86.60	445.10*	202.20
-1.0	205.80*	127.9	/	/	287.10*	243.40

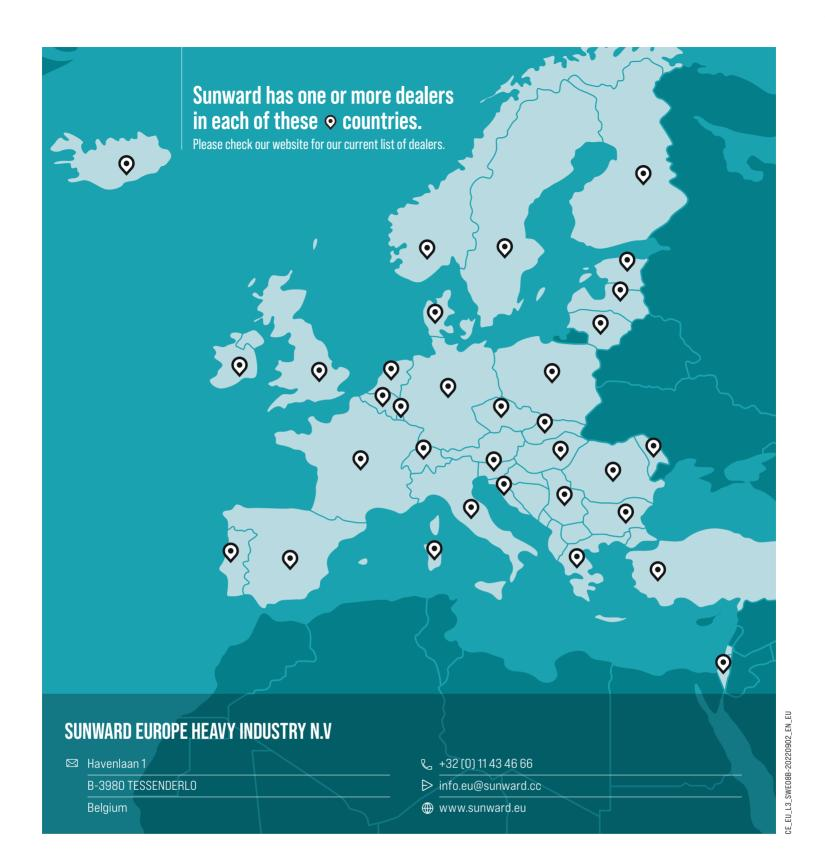
- Notes:

 1. Load with * is limited by hydraulic capacity and based on ISO 10567. Rated loads do not exceed 87% of hydraulic capacity.

 2. Load without * is limited by tipping load and based on ISO 10567. Rated loads do not exceed 75% of tipping capacity.

 3. The excavator bucket, hook, sling and other lifting accessories are not included in this table.





DEALER CONTACTS